
Grade 3: Week 9&10



Transport & Communication









English



This publication is a collaboration between the Ministry of Education, Arts and Culture and Namibia Media Holdings. This publication is sponsored by the Ministry.

Copyright © Ministry of Education, Arts and Culture. All parts of this publication cannot be reproduced, stored in a retrieval system or transmitted in any form or by any means, electronic, mechanical, photocopying, recording or otherwise without prior permission of the Ministry of Education, Arts and Culture or the Publisher.

Production by: Namibia Media Holdings NH MEDIA HOLDINGS



Printing: Newsprint Namibia newsprint





Week 9

At the airport

Juliana and her mother arrived at the airport. Her brother and sister were there too. They were going on holiday with the airplane. They all came by taxi but most of the people drive with the train to the airport. They stood in a long queue to have their luggage booked in by the attendant. She checked their tickets and told them where to sit on the airplane.

Ding-dong! The voice announced their flight over the intercom. "Come kids, let's go to the departure gate," mother said. Juliana was very excited.

While they were in the airplane Juliana looked through the window. There were many types of transport at the airport. A bus just arrived with ten people who wants to travel by air. "Can they go by helicopter?" she asked her mother. Mother just shook her head because they are too many.

Juliana's mother told her that they are going to a town with a beach. The first thing they want to do is sail by boat. After that all the children will go with the canoe to a small farm with many animals. She cannot wait to see a donkey cart.

Her brother wanted to know if there will be a bicycle to ride along the river.

Questions:

- 1. What is the title of the story?
- 2. Which type of transport was used the most?
- 3. Who checked their tickets?
- 4. Name 5 different types of transport mentioned in the story:









Read these words everyday:

1

Vocabulary

- transport
- airplane
- taxi
- train
- bus
- helicopter
- boat
- canoe
- donkey cart
- bicycle
- arrived
- luggage

Sight words

- walk
- and
- her
- were
- there
- they
- the
- people
- over
- just
- will
- wanted
- every
- stop









Phonics

1

The 'ee'-sound and 'ea'-sound

Sort the words into either the 'ee' or 'ea' sound:

'ea'







bee feet free eat beat sheep seat need tree bean leaf sheet sea sleep heat







1.

Creative writing skills

2

Re-write the sentences in the correct order and draw a picture about the story:

- There were cars, busses, trucks, and bicycles.
- · As he sat on the bench he saw different types of transport
- He woke up early and decided to go to town.
- Sammy became tired of walking and sat on a bench in the park.
- He walked down the street.
- It was late and he went back home.
- One day there was a boy called Sammy.

2.		
3.		
4.		
5.		
6.		_
7.		








Week 9

Construct yes/no questions

2

Write the answers and questions. The first one has been done for you:



Example: Did the king sit on his throne? Yes, he did.

- 2. Did John throw the ball? Yes, _____
- 3. Did Dan scribble his book? Yes,_____
- 4. Did Sam pull a thread from his jersey? No, ________not.
- 5. Did Rose scrape her knee? No, _____ not.
- 6. Did you write in your exercise book? Yes, _____!







Me Me

Because & So

2

Complete the sentences with because and so:

1.	I went home early	I was very tired.
2.	Ali wanted to learn English English course.	he took an
3.	Sara went shopping	she had no food.
4.	My uncle's car was very old	he sold it.
5.	He didn't go to the meeting	he was ill.
6.	The dress was very expensive _	I didn't buy it.
7.	Mum bought a big cake	it was my birthday.
8.	We stayed at home	it was raining.
9.	Aysha was late	she went by taxi.
10.	Layla went to the bank money.	she didn't have any
11.	The weather is lovelypark.	we are going to the
12.	My father has a toothache	he went to the
13.	I will be cleaning the windows	they are dirty.
14.	Anna woke up late	she missed the bus.
15.	My sister lost her doll	she was very sad.
16.	Sally is on a diet	_ she wants to be thin again.







Punctuation

3

Rewrite each sentence correctly. Begin each sentence with a capital letter and add punctuation.

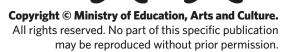
The Field Trip

ben and mel are going on a field trip they are going to the farm they are very excited ben wants to see the cows mel wants to see the horses

I used capital letters.	
I used spaces. I used fullstops.	



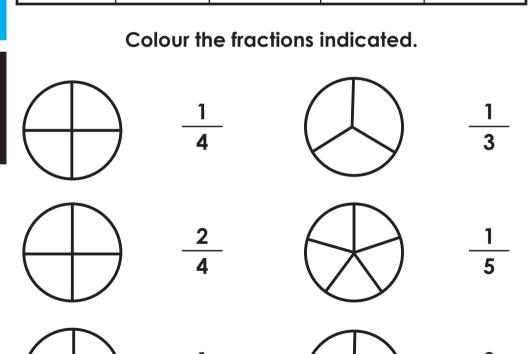






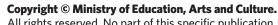
Fractions

1 1							
	1 2				1 2		
<u>1</u>			<u>1</u> 3		3		
1 4	_	1 4	_	1 4		1 4	
1 5	1 5		<u> </u> 	_	<u>1</u> 5	1 5	









All rights reserved. No part of this specific publication may be reproduced without prior permission.



k 9 Gra

Computation: Addition

Complete the sums.

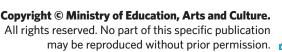
Example:
$$45 + 29 = 40 + 20 + 5 + 9$$

= $60 + 14$
= 74







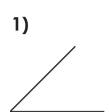




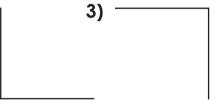
Right angles = a corner of a square



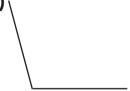
Tick \checkmark all the right angles



2)



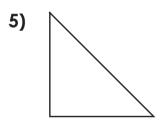
4)



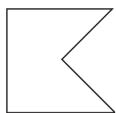
Put a circle around all the angles in these shapes.

Grade 3

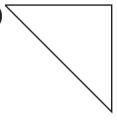
Week 9



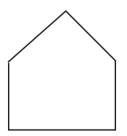
6)




7



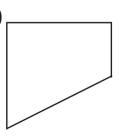
8)



9)



10)



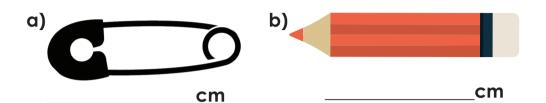


Measurement



Measuring length in centimetre (cm)

1. Measure the length of the following objects:





2. Draw lines of the following lengths:

3cm	
10cm	
6cm	
1cm	
8cm	
5cm	

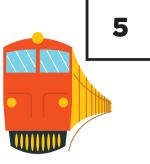






Problem solving





1) There are 34 trains at the station. 22 of these trains are going to Okahandja. How may are going to Swakopmund?

2) The school bus can only take 74 learners at a time. The driver loaded 92 learners. With how many children did he over load the bus?

3) 125 passengers boarded an aeroplane in Oranjemund. The plane has to make two stops, one in Windhoek and one in Ondangwa before landing in Rundu. In Windhoek, 39 passengers got off and in Ondangwa 46 got off. How many passengers flew up to Rundu.










Week 9 Gr

Times table

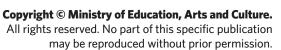
Fill in the multiplication table chart:

X	1	2	3	4	5	10
1		2	3	4		10
2	2		6			
3	3		9			
4	4		12			40
5	5	10	15	20	25	
6						
7						
8						
9	9	18		36		
10					50	100











Subtraction: 2 digits



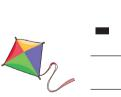
54 - 31 63 - 10

28 - 17

36 - 25

49 - 20

- 35



48 - 12









Transport & Communication

Read the story and put in the missing letters (vowels):

Lily's letter

Lilly wrote a lttr to her grandma who	lived in
Walvisbay in the Erongo region. She posted the I	etter in the
Itterbx. The letters were collected b	y a worker from
the Post Office.	
He pts them into a big bg. The	letters were
sorted and pt into different bgs.	
Lilly's letter went into a bag marked Walvisbay. 1	he bag was
loaded onto an aerplne.	
When the plane arrived in Namibia, Lilly's letter v	vas put on a
tran. The train travelled to the Walvisbay S	ttion.
The mailbag was taken to the Post Office by v_	n. The
pstm_n delivered the letter to Lily's gr	ndm
Grandma was very h ppy to hear form L_	lly.
Answer the following question	s:
1. Who wrote a letter to grandma?	
2. Where does grandma live?	
3. What mode of transport was used to delive	er the letter?
4. How did grandma feel when she received	the letter?
How and granding loci when the leceived	







Vocabulary & Sightwords

Vocabulary	Sightwords
road signs	wrote
telephones	were
newspapers	by
internet	а
e-mail	from
billboards	went
mobile	into
talk	the
communicate	hear










Grade


Phonics

1

Sort the words into either the 'all' or 'ell' group.

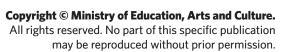








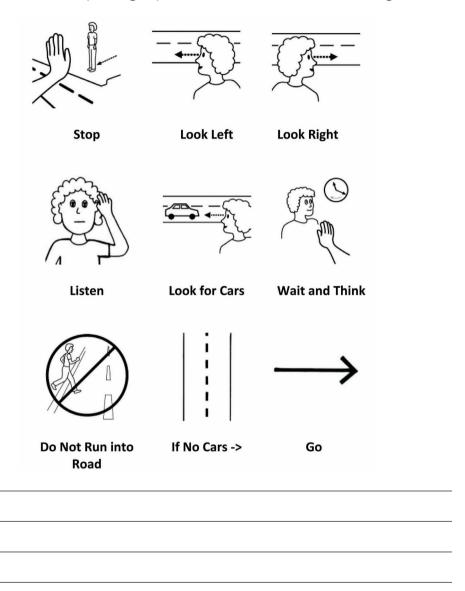






Creative writing

Write a short paragraph about traffic rules and signs:









Singular and Plural Nouns

A singular noun names one person, place, or thing.

Example: One dog barked last night.

A plural noun names more than one person, place or thing.

Example: Three dogs barked last night.

Add an 's' to the singular nouns to make them plural:

Singular	Plural	Draw a picture of the plural
1. table		
2. hat		
3. friend		
4. spoon		
5. park		
6. cow		
7. lamp		
8. plant		
9. book		
10. rock		



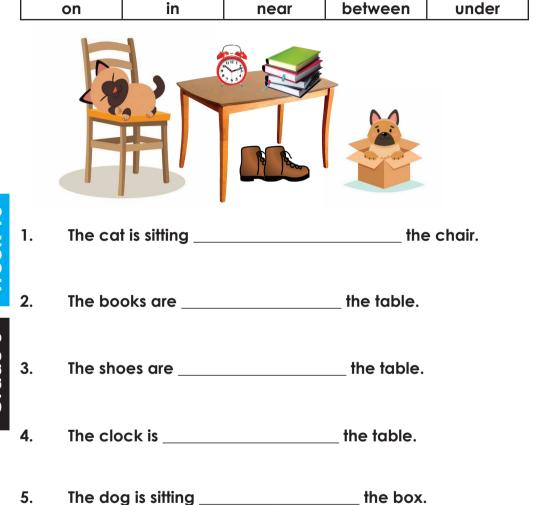




Prepositions

2

Fill in the blanks with the correct prepositions from the box.



- 6. The table is _____ the chair and the box.
- 7. The chair is _____ the table.







Week 10

Grade 3

Rounding to 10

Round the numbers below to the nearest 10.

The first one has been done for you as an example.







Odd and Even Numbers

- A) Write if each number is odd or even.
- 1) 6 _____

2) 53 _____

3) 71 _____

4) 24 _____

5) 88 _____

6) 15 _____

7) 37 _____

- 8) 46 _____
- B) Circle all the odd numbers.
 - 1

Week 10

- 18
- 66
- 49
- 12

89

57

- 25 74
- 33
- 68
- 94

- C) Circle all the even numbers.
- 95
- 23
- 79
- 14
- 8
- 65

- 2
- 86
- 51
- 48
- 27
- 30







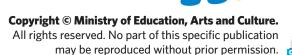


Problem solving

- 1. There are 35 computers and 43 telephones at our school. How many are the computers and telephones all together?
- 2. There are 40 learners in Grade 3B. 28 learners have e-mail addresses. How many learners do not have e-mail addresses?
- 3. Ms Anna counted 64 cars on the highway on Friday. She counted 24 more cars on Saturday. How many cars did she count altogether?
- 4. If 1 litre is equal to 1000ml. How many litres is 5000ml?
- 5. Mr John bought 2 litre of guava juice and 6 litre of apple juice. How many more apple juice did she buy than the guava juice?













Capacity

4

The Nell family enjoyed a lot of cooldrinks last December holiday.

- First week = 2 litres
- Second week = 5 litres
- Third week = 8 litres
- Fourth week = nothing
- Fifth week = 3 litres
- Sixth week = 2 litres

Complete the graph:

	8				
	7				
	6				
es	5				
	4				
Litr	3				
	2				
	1				
100		<u>. </u>			

Weeks 1 2 3 4 5

- 1. How many litres of cooldrink did they drink the whole holiday?
- 2. Which week did they not drink anything?
- 3. During which weeks did they drink the same quantity?
- 4. During which two weeks did they drink 11 litres all together?
- 5. Complete:

1 litre = ____ ml

½ litre = ____ml

1/4 litre = ____ml





Capacity: Litres







1 liter is about as much as 1 quart or 4 cups







Does it hold more or less the 1 litre?

Circle the correct answer.


























Geometry

5

Sort the shapes according to their geometrical features.


Shapes	Names	Number of sides	Number of vertical lines	Number of angles	Number of right angles
	square				
	rectangle				
	triangle				
	circle				
	oval				
	pentagon				





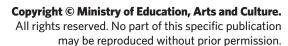


Complete the wheels









Shapes and angles

5

Follow the instructions and draw a combined shape.

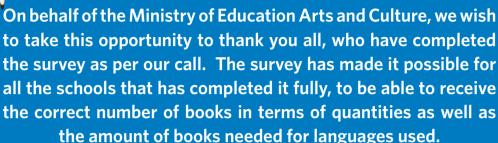
- 1. Draw a small circle in the middle of the page.
- 2. Draw a triangle underneath the circle.
- 3. Draw a rectangle underneath the triangle.
- 4. Draw two squares underneath the rectangle.
- 5. Draw two squares underneath the rectangle.
- 6. Colour in your picture using green for the circles, red for the triangle, blue for the squares and yellow for the rectangle.











We are certain that there are schools that has not yet completed due to various challenges and we are kindly requesting the Principals of such schools to get in touch with our office at mobile number +264 81 850 3609 or by email sophy@nmh.com.na to be able to still receive their surveys so that we complete the process.

We are confident that this initiative by the Ministry of Education, Arts and Culture is embraced by all stakeholders and as a distribution partner, we look forward to a productive 2021.





https://t.me/zoshyonline



Parents will be able to visit the website and watch daily videos or they can subscribe to our Zoshy Telegram channel to receive daily videos. One can also download the PDF version of the book on the website. Also watch our daily show on Active Kids to watch your favourite lessons.

Register at zoshy

You can save your favourite lessons and find them easier



Easy peasy steps to follow

- Step 1: Find us at www.zoshy.online or scan the QR code
- **Step 2: Find your grade and select the year**
- **Step 3: Choose your language**
- Step 4: Choose the week you want to learn out of
- Step 5: Choose lessons from what lessons there are
- Step 6: Download booklet if you do not have it
- Step 7: Watch and follow the teacher as she explains what to do in the book
- Step 8: Follow us on Facebook (Zoshy & Active Kids) to never miss a video
- Step 9: Subscribe to our Zoshy Telegram channel if you want to recieve daily updates

In collaboration with the Ministry of Education, Arts and Culture





Take a ruler & tear the booklet at the top long fold.



Fold the booklet in half.



The learning journey can start.









